# Instructions on How to Submit a Petition to the FAA – Visual Aid

Federal Aviation Administration (FAA)
Office of Rulemaking (ARM)
November 2022



## **Table of Contents**

Contents	Slide Number
What your <b>Petition for Exemption</b> should contain	3
What your <b>Petition for Rulemaking</b> should contain	4
What your <b>Petition For Reconsideration</b> should contain	5
Submit a Petition (For a <b>New Docket</b> )	6 - 15
How to Track your Petition	16-20
Submit a Petition (To an <b>Existing Docket</b> )	21-31



## What your **Petition for Exemption** should contain

You must send a petition for exemption <u>120 days</u> before you need the exemption to take effect or <u>120 days</u> before your current exemption expires, if you wish to extend it. Your petition for exemption must include all of the following:

- Your name and mailing address and, if you wish, other contact information such as a fax number, telephone number, or email address;
- The specific section or sections of Title 14 of the Code of Federal Regulations (14 CFR) from which you seek an exemption;
- The extent of relief you seek, and the reason you seek the relief;
- The reasons why granting your request would be in the public interest; this is, how it would benefit the public as a whole;
- The reasons why granting the exemption would not adversely affect safety, or how the exemption would provide a level of safety at least equal to that provided by the rule from which you seek the exemption;
- A summary we can publish in the Federal Register, stating:
  - The rule from which you seek the exemption; and
  - A brief description of the nature of the exemption you seek;
- Any additional information, views or arguments available to support your request; and
- If you want to exercise the privileges of your exemption outside the United States, the reason why you need to do so.



## What your **Petition for Rulemaking** should contain

#### Your petition for rulemaking must include all of the following:

- Your name and mailing address and, if you wish, other contact information such as a fax number, telephone number, or **email address**.
- An explanation of your proposed action and its purpose.
- The language you propose for a new or amended rule, or the language you would remove from a current rule.
- An explanation of why your proposed action would be in the public interest.
- Information and arguments that support your proposed action, including relevant technical and scientific data available to you.
- Any specific facts or circumstances that support or demonstrate the need for the action you propose.

### In the process of considering your petition, we may ask that you provide information or data available to you about the following:

- The cost and benefits of your proposed actions to society, as well as any targeted or affected groups or persons.
- The regulatory burden of your proposed action on small businesses, small organizations, small governmental jurisdictions, and Indian tribes.
- The recordkeeping and reporting burdens of your proposed action and whom the burdens would affect.
- The effect of your proposed action on the quality of the natural and social environments.



## What your **Petition for Reconsideration** should contain

The FAA must receive your petition for reconsideration within <u>60 days</u> after we issued the denial. Your petition for reconsideration must show the following:

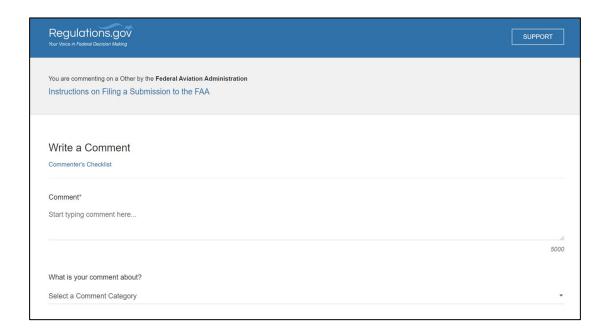
- That you have a significant additional fact and why you did not present it in your original petition;
- That we made an important factual error in our denial of your original petition; or
- That we did not correctly interpret a law, regulation, or precedent.



## Step 1 of 8

### Submit your petition to the Federal Docket Management System:

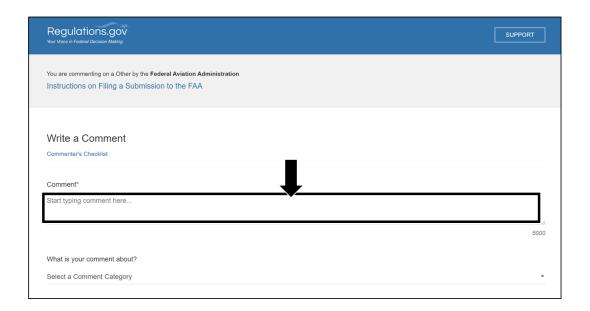
https://www.regulations.gov/commenton/FAA-2007-0001-0001



## Step 2 of 8

#### Below "Comment\*"

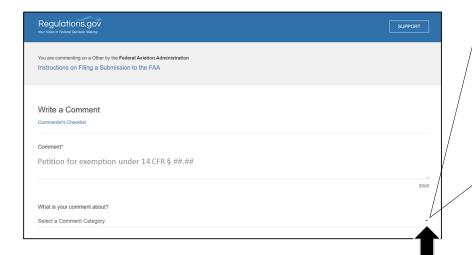
Type the description of your request (for example, "petition for exemption under 14 CFR § ##.##").

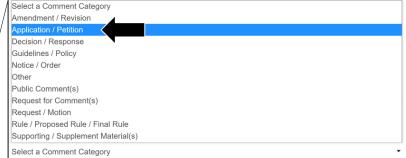


## Step 3 of 8

Under "What is your comment about" click on "Select a Comment Category" which will display a dropdown menu.

Then select "Application / Petition."





## Step 4 of 8

Under "Attach Files" drag and drop files into the box or select "Browse..." to upload your petition.

Please note: We recommend that any documents containing <u>proprietary</u> information clearly state "<u>CONFIDENTIAL</u>" at the beginning of the file name. The first page of the document should also contain a "<u>CONFIDENTIAL</u>" disclaimer at the top of the page and all pages within the document containing <u>proprietary</u> information should be individually marked "<u>CONFIDENTIAL</u>."

What is your comment about?
Application / Petition
Attach Files
You can attach up to 20 files, but each file cannot exceed 10MB. Valid file types include: bmp, docx, gif, jpg, jpeg, pdf, png, pptx, rtf, sgml, tif, tiff, txt, wpd, xlsx, xml.
Drop files here or Browse
Email Address
Email Address
Opt to receive email confirmation of submission and tracking number? (We will never post on Regulations.gov or share your email with anyone else.)

## **Example**

Please note: We recommend that any documents containing <u>proprietary</u> information clearly state "<u>CONFIDENTIAL</u>" at the beginning of the file name. The first page of the document should also contain a "<u>CONFIDENTIAL</u>" disclaimer at the top of the page and all pages within the document containing <u>proprietary</u> information should be individually marked "<u>CONFIDENTIAL</u>."

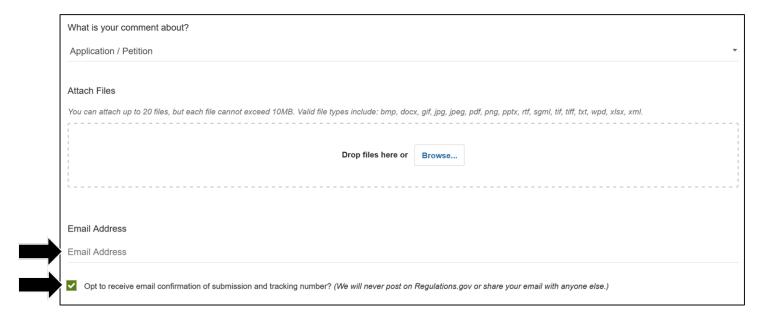
Example document name: CONFIDENTIAL\_Trade Secrets\_CompanyXYZ.pdf



## Step 5 of 8

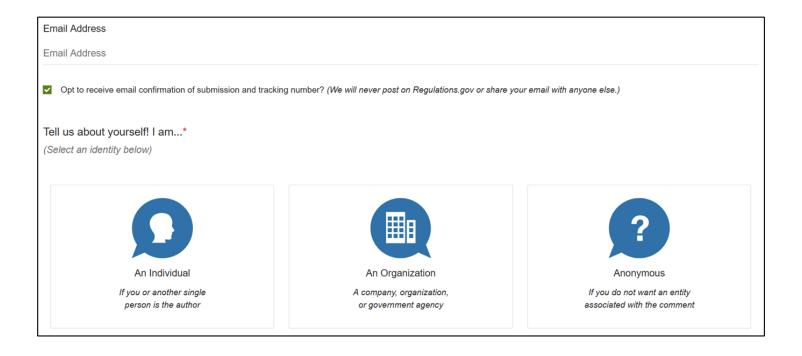
Under "Email Address" type your email address.

Then check the box "Opt to receive email confirmation of submission and tracking number?"



## Step 6 of 8


Under "**Tell us about yourself! I am...\***" select one of the three identity options. Each identity will contain different requirements to be completed.




## Step 7 of 8

Under "reCAPTCHA\*" click on the box beside "I'm not a robot" which will display a visual prompt that must be completed in order to complete the check box.

Alternatively, an audio prompt may be used to satisfy the same requirement. Click on "I'm not a robot" then select the headset icon located in the bottom left corner of the prompt.





## Step 8 of 8

Review the "terms of participation and privacy notice."

Then click "Submit Comment."

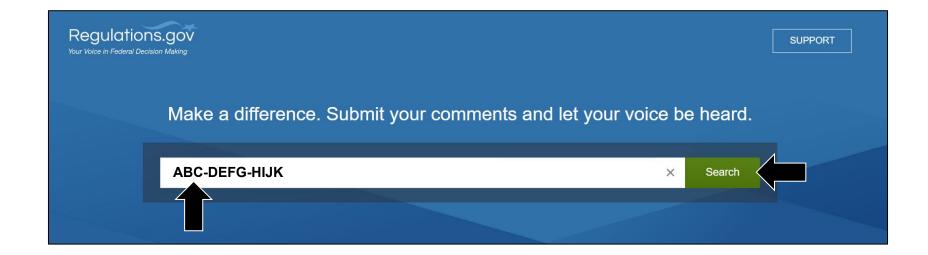
Please save the tracking number generated following submission for your records. (This tracking number will be your only confirmation until your request has been posted).





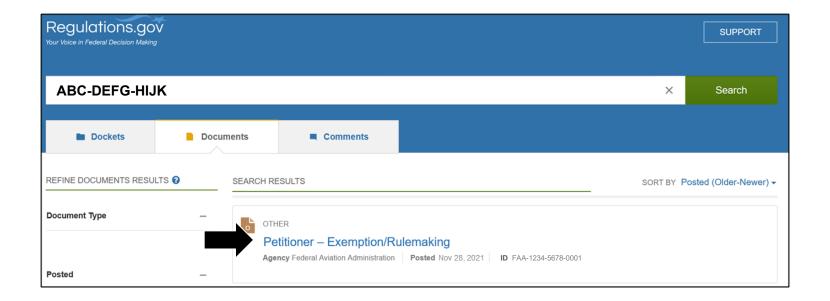
## Step 1 of 4

Enter your tracking number in the center field. Then click on "**Search**."



## Step 2 of 4

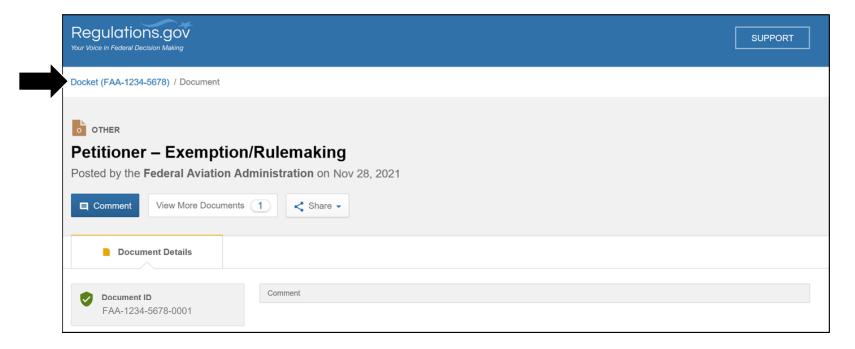
From the list of search results, select the top post.



## Step 3 of 4

You will find your docket number on the upper corner of the webpage.

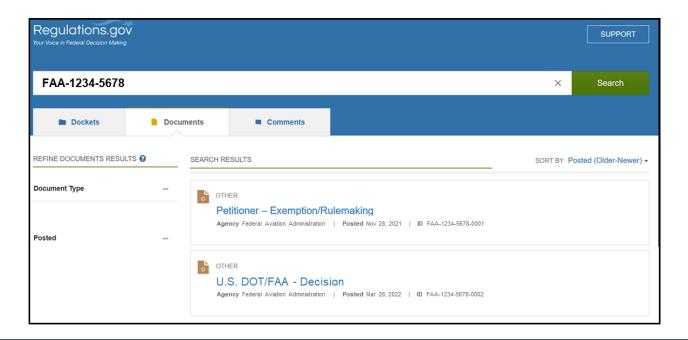
Please save this docket number for your records. This is the number the FAA will use to refer to your petition.



## Step 4 of 4

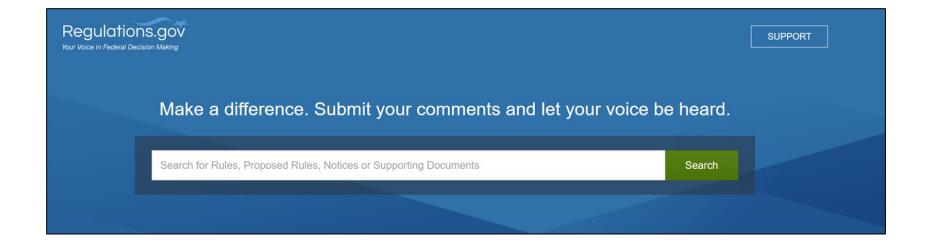
You can now use this docket number to search for your petition and any correspondence with the FAA.

The FAA will post your final decision under this docket number.



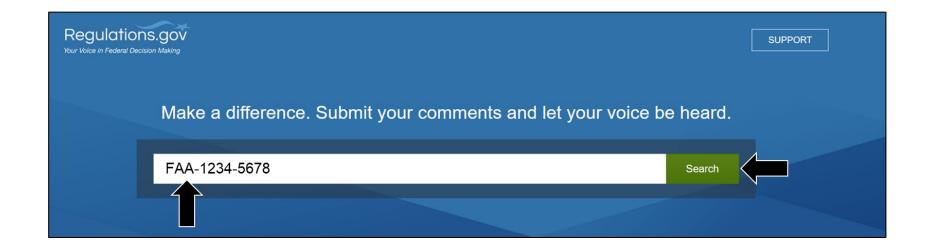
## Step 1 of 9

Go to: <a href="https://www.regulations.gov/">https://www.regulations.gov/</a>



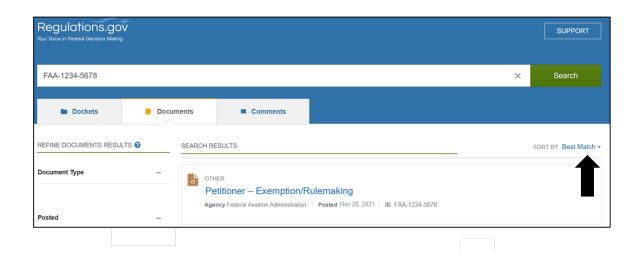
## Step 2 of 9

Enter your docket number (FAA-####-####) in the center field. Then click on "Search."



## Step 3 of 9

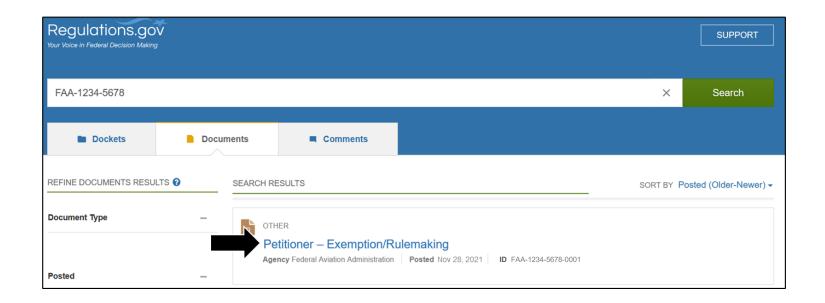
From the list of search results, sort by "Posted (Older-Newer)."





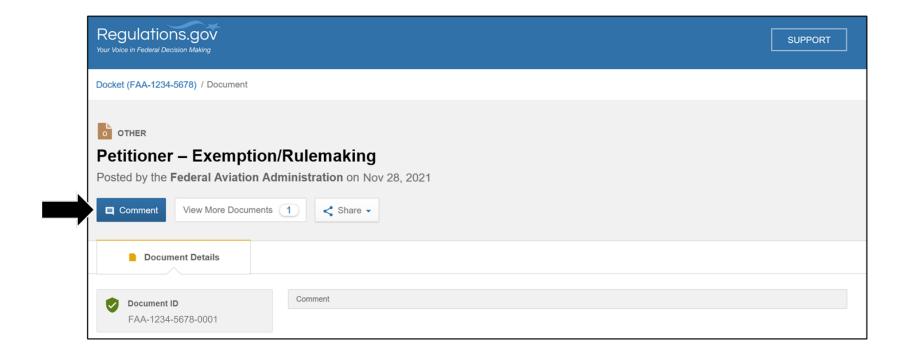
## Step 4 of 9

Select the first post.



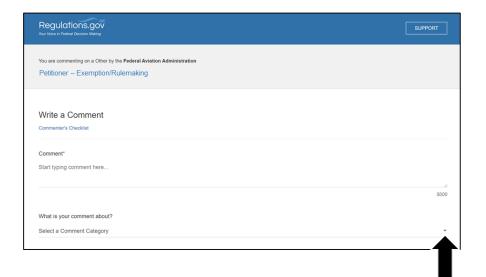
## Step 5 of 9

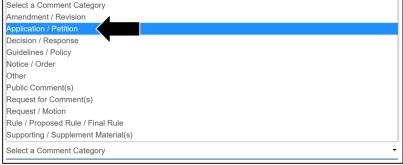
#### Select "Comment."



## Step 6 of 9

Click "Select a Comment Category" then select "Application / Petition."





## Step 7 of 9

Under "Attach Files" drag and drop files into the box or select "Browse..." to upload your petition.

Please note: We recommend that any documents containing <u>proprietary</u> information clearly state "<u>CONFIDENTIAL</u>" at the beginning of the file name. The first page of the document should also contain a "<u>CONFIDENTIAL</u>" disclaimer at the top of the page and all pages within the document containing <u>proprietary</u> information should be individually marked "<u>CONFIDENTIAL</u>."

What is your comment about?
Application / Petition
Attach Files
You can attach up to 20 files, but each file cannot exceed 10MB. Valid file types include: bmp, docx, gif, jpg, jpeg, pdf, png, pptx, rtf, sgml, tif, tiff, txt, wpd, xlsx, xml.
Drop files here or Browse
Email Address
Email Address
Opt to receive email confirmation of submission and tracking number? (We will never post on Regulations.gov or share your email with anyone else.)

## **Example**

Please note: We recommend that any documents containing <u>proprietary</u> information clearly state "<u>CONFIDENTIAL</u>" at the beginning of the file name. The first page of the document should also contain a "<u>CONFIDENTIAL</u>" disclaimer at the top of the page and all pages within the document containing <u>proprietary</u> information should be individually marked "<u>CONFIDENTIAL</u>."

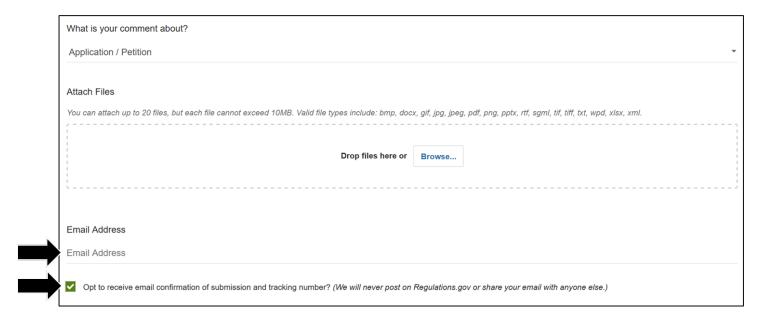
Example document name: CONFIDENTIAL\_Trade Secrets\_CompanyXYZ.pdf



## Step 8 of 9

Under "Email Address" type your email address.

Then check the box "Opt to receive email confirmation of submission and tracking number?"



### Step 9 of 9

Review the "terms of participation and privacy notice."

Then click "Submit Comment."

Please save the tracking number generated following submission for your records. (This tracking number will be your only confirmation until your request has been posted).

