

60 Safety Tips in 60 Minutes

Rev 1. 10-2018



60 Safety Tips in 60 Minutes

Panelists: Bill Braack, Oregon International Air Show

Jim Gibson, Air Boss 360

Mike McCabe, AirSupport, LLC

Sue Gardner, FAA

Susan Amey, IT&P

Ralph Royce, AirPros



#1 Appoint a Safety Czar.



#1 Appoint a Safety Czar.



#2 Respect the Sacred 60 Minutes.



#2
Respect the Sacred 60 Minutes.





#3 No Brief = No Fly.



#3 No Brief = No Fly.





#4 Have a written Safety Manual.



#4
Have a written Safety Manual.





#5 Carefully review all contracts.



#5
Carefully review all contracts.





#6
Involve your Air Boss in the Waiver application.



#6
Involve your Air Boss in the Waiver application.





#7
Ask local cell providers for a Cell on Wheels.



#7
Ask local cell providers for a Cell on Wheels.





#8 Have an evacuation plan for weather.



#8
Have an evacuation plan for weather.





#9 Conduct a no-notice CFR drill.



#9
Conduct a no-notice CFR drill.





#10 Foster a safety first culture.



#10 Foster a safety first culture.





#11 Require current Certificates of Insurance.



#11
Require current Certificates of Insurance.






#12 Allow adequate time between the brief and beginning of the air show.



#12
Allow adequate time between the brief and beginning of the air show.





#13 Walk the entire site.



#13 Walk the entire site.





#14 Require CFR team to meet with each pilot.



#14
Require CFR team to meet with each pilot.





#15 Insist on performers providing extraction documents.



#15
Insist on performers providing extraction documents.





#16 Review safety deviations or accidents.



#16
Review safety deviations or accidents.





#17 Ensure contractors are properly licensed.



#17
Ensure contractors are properly licensed.





#18 Ensure someone with authority to make air show decisions is on the control point.



#18
Ensure someone with authority to make air show decisions is on the control point.





#19 Provide dedicated routes for emergency personnel.



#19
Provide dedicated routes for emergency personnel.





#20 Identify aircraft with special requirements.



#20 Identify aircraft with special requirements.





#21 Beware of photo missions.



#21
Beware of photo missions.





#22 Separate pedestrians from moving vehicles.



#22 Separate pedestrians from moving vehicles.





#23 Secure sound system.



#23 Secure sound system.





#24 Assign one person for fuel and smoke oil.



#24
Assign one person for fuel and smoke oil.






#25 Use dedicated, experienced aircraft marshallers.



#26 Have a laser measuring device.

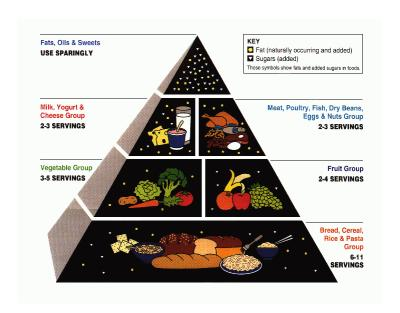




#26 Have a laser measuring device.



#27
Think about the food you feed your performers.





#27 Think about the food you feed your performers.



#28 Conduct a daily, end of show debrief.





#28 Conduct a daily, end of show debrief.



#29 Have a log for first aid stations.



#29 Have a log for first aid stations.

Name

Book Log

Use this fam to keep track of the books and pages you read.

	Book Title	Author	*****	Pages Reed
4				
2				
3				
4				
7				
٠				
٠				
**				
41				
42				
43				
44				
45				



#30 Supply food and restrooms near the control point.



#30
Supply food and restrooms near the control point.





#31 Hydrate!



#31 Hydrate!





#32 All essential personnel must attend the briefing.



#32 All essential personnel must attend the briefing.





#33 Keep photographers behind the crowd line.



#33
Keep photographers behind the crowd line.






#34 Conduct a pre-show meeting with key players.



#34
Conduct a pre-show meeting with key players.





#35 Verify your liquor license is in order.



#35 Verify your liquor license is in order.





#36 Have your air boss review all Waiver paperwork.



#36
Have your air boss review all Waiver paperwork.





#37 Create a good credentialing system.



#37
Create a good credentialing system.





#38 Establish minimum weather criteria for rides.



#38
Establish minimum weather criteria for rides.





#39 Assign one person for performer hospitality.



#39
Assign one person for performer hospitality.

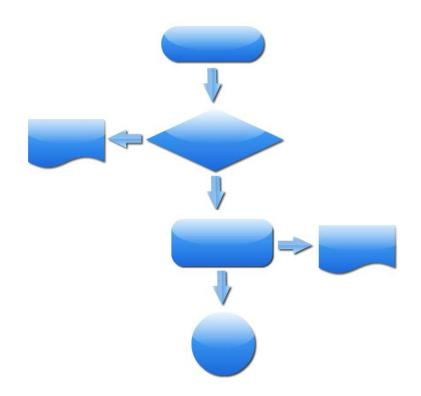




#40 Complete Incident Action Plan.



#40 Complete Incident Action Plan.





#41 Check responsibility for rented equipment.



#41 Check responsibility for rented equipment.







#42 Don't use an actual aircraft in a CFR drill.



#42
Don't use an actual aircraft in a CFR drill.





#43 If you see something, say something!



#43
If you see something, say something!



1967-2017



#44 Encourage guests to "Leave your Drone at Home."



#44
Encourage guests to "Leave your Drone at Home."





#45 Have thorough, detailed maps and timelines.



#45
Have thorough, detailed maps and timelines.





#46 Be knowledgeable of industry best practices.



#46
Be knowledgeable of industry best practices.






#47 Beware of volunteer injuries and how to avoid them.



#47
Beware of volunteer injuries and how to avoid them.





#48 Provide extraction documents at the control point.



#48
Provide extraction documents at the control point.





#49 Designate a spokesperson for the event.



#49
Designate a spokesperson for the event.





#50 Know your performers' permissions.



#50 Know your performers' permissions.





#51 Have a published disaster plan.



#51 Have a published disaster plan.





#52 Complete an airfield risk assessment with Homeland Security.



#52
Complete an airfield risk assessment with Homeland Security.





#53 Are aircraft rides covered?



#53 Are aircraft rides covered?





#54 Be aware of any special requirements of your performers.



#54
Be aware of any special requirements of your performers.





#55 Have a Situation Room.



#55 Have a Situation Room.






#56 Ensure the show has sufficient exits.



#56
Ensure the show has sufficient exits.







#57 Verify arresting gear meets requirements.



#57
Verify arresting gear meets requirements.





#58 Educate your CFR team on air show specific needs.



#58
Educate your CFR team on air show specific needs.





#59 Your liability does not end when your waiver ends.



#59
Your liability does not end when your waiver ends.





#60 Don't do nuthin' dumb!



#60 Don't do nuthin' dumb!





Your feedback is important to us!

Please complete a session survey in the Convention Mobile app

-OR-

Pick-up a paper evaluation form outside of the session room.